

The Watauga

Bedrooms: 3-5 Baths: 2.5-3.5



2,760 sq. ft.



2,756 sq. ft.



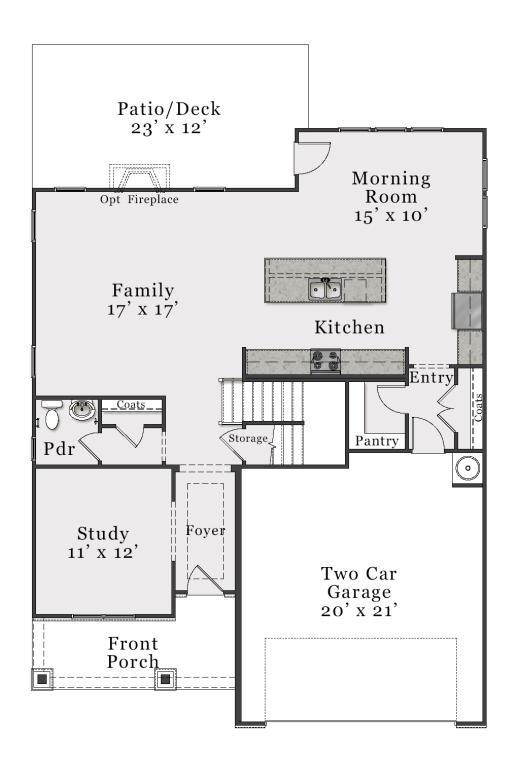
2,760 sq. ft.



2,767 sq. ft.

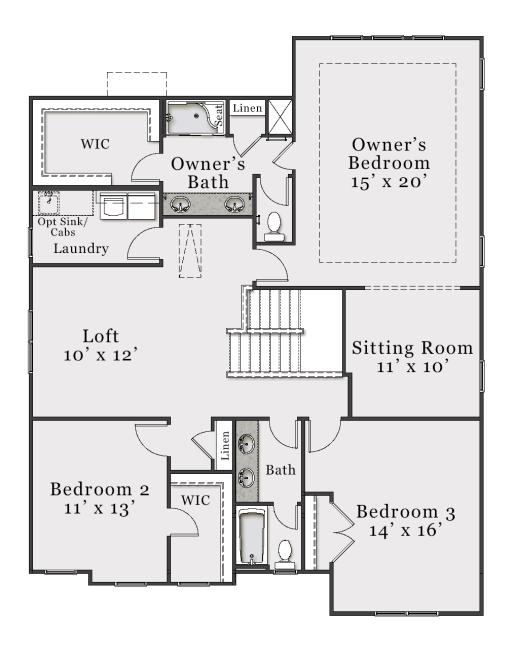


First Floor





Second Floor

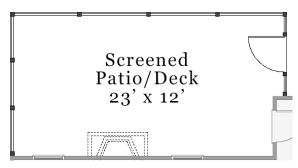





Plan Options



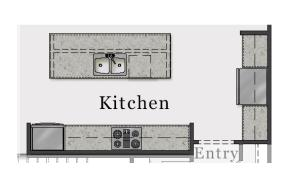
Opt. Covered Patio/Deck



Opt. Screened Patio/Deck



Opt. Study with French Doors



Opt. Deluxe Kitchen



Opt. Bedroom 4 ILO Sitting Room



Opt. Deluxe Owner's Bath



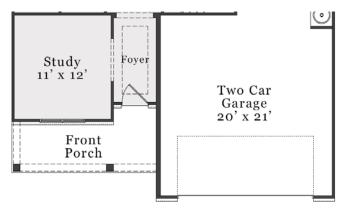
Opt. Owner's Bath w/Tiled Shower



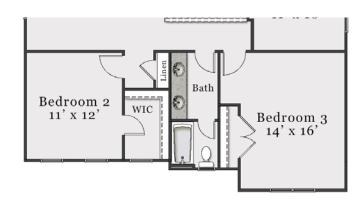
Opt. Bedroom 5/Bath 3 ILO Loft



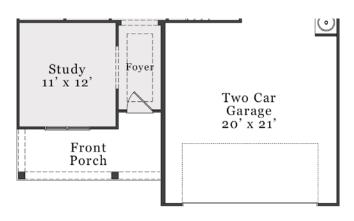
Elevation Specific Base Floors



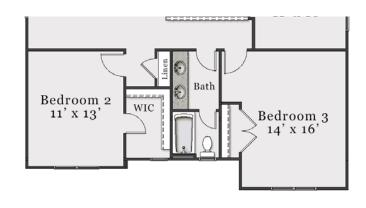
Classic First Floor



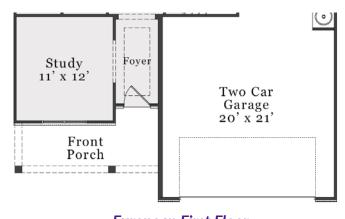
Classic Second Floor



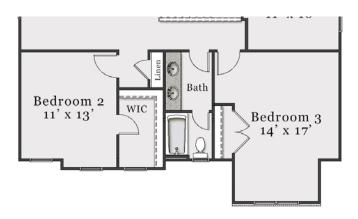
Coastal First Floor



Coastal Second Floor



European First Floor



European Second Floor

